





INDEX



Actuators & Accessories

Page

5 Bray CONTROLS

INTRODUCTION

Through years of field application experience, research and development, we have designed products that meet the stringent requirements of today's flow control industry. Bray has earned a reputation for excellence by creating products of superior value and quality, providing personalized customer service and on-time deliveries. Our success has always been the direct result of our fully integrated range of butterfly valve and control products. Rugged and reliable, our products are engineered to provide years of trouble free service.

Bray products are used in a wide range of industries worldwide including:

- Chemical
- Beverage
- Brewing/Wine Making
- Pharmaceutical
- Food Processing
- Petroleum Refining & Oilfield
- Transportation
- Ultrapure Water
- Marine
- Pulp & Paper
- Mining
- Power/FGD
- Nuclear Power
- Irrigation
- Water & Wastewater Treatment
- Textile
- Desalination
- Steel Production
- Sugar/Ethanol
- HVAC

PRODUCT QUALITY & PRECISION

Bray manufacturing facilities are certified to ISO 9001 quality standards, assuring product quality, precision manufacturing and internal process integrity. The basis for Bray Controls high level of quality assurance are the quality control guidelines and procedures submitted, reviewed and approved in accordance with criteria established within ISO 9001:2000 and EU Directives.

> "Bray Controls is focused on and committed to meeting the expectations and needs of our customers while continually improving the effectiveness of our quality management."

- All Bray valves are pressure tested to 110% of rated pressure to assure bubble tight shutoff.
- All Actuators are calibrated and cycle tested before shipment. Pneumatic actuators are also pressure tested to assure no leakage.
- Material Traceability Certification is provided for all valves upon request for all pressure retaining components.
- Positive Material Identification All materials are subjected to PMI testing to verify material traceability certificate.
- A complete listing of approvals & certifications can be found at www.braycontrols.com.

3



DESIGN BENEFITS

ISOLATION FROM LINE MEDIA

achieved in two fundamental design concepts:

A. INTERNAL DISC/STEM CONNECTION Bray offers three disc-to-stem connections: Double 'D', Splined, and Double Key. These internal, non-wetted connections eliminate exposed external disc-to-stem connections such as screws or taper pins.




1. Double D: precision machined flats on the stem and in the disc. Sizes 2"-20" (50mm-500mm)

2. Spline: male splines in the stem and female in the disc. Standard Sizes 22" – 48" (550mm–1200mm) Selected Sizes 54"-120" (1400mm-3000mm)

3. Double Keyed: keyways machined into disc matching keys in the stem Selected Sizes 54"-120" (1400mm-3000mm)

Disassembly of Bray's internal connection is performed by simply pulling the stem out of the disc. Bray's precision machining of the disc and the stem connection minimizes hysteresis and produces maximum strength engagements. All stem designs incorporate a blow-out proof feature.

B. SEAT DESIGN Bray's seat design provides complete isolation of flowing media from the body and stem by a totally encasing design. Designed to seal with slip-on or weld-neck flanges.



Tongue-and-groove

INTERNATIONAL COMPATIBILITY

Valve mounting top flanges meet ISO 5211 standards for direct mounting of manual operators and power actuators. All Bray valves have extended necks which allow for at least 2" piping insulation.



ACTUATOR MOUNTING

Due to a modular concept of design, all Bray actuators including Handles, Gear Operators, Pneumatic and Electric Actuators mount directly to Bray resilient seated valves. No brackets are required. This allows for simple installation in the field, minimizes possible misalignment and reduces overall height.

EXTERNAL COATING OPTIONS

POLYESTER BODY COATING

Bray's standard product offers valve bodies with a polyester coating, providing excellent corrosion and wear resistance to the valve's surface. The Bray polyester coating is a hard, gloss red finish.

Chemical Resistant

Resists a broad range of chemicals including dilute acids and alkalis, petroleum solvents, alcohols, greases and oils. Also offers outstanding resistance to humidity and water.

Weatherability

Resistant to ultra-violet radiation.

Abrasion Resistant

Excellent resistance to abrasion.

Impact Resistant

Withstands impact without chipping or cracking.

NYLON 11 COATING:

Nylon 11 also has superior corrosion resistance and has been used successfully in many applications such as water, cement, food and seawater.

Weatherability

Bray's Nylon 11 coating has been salt spray tested in excess of 2000 hours and used in seawater immersion service for over 25 years without any deterioration of the coating resulting in no corrosion to the coated metal components.

Abrasion Resistant

Excellent resistance to abrasion.

Impact Resistant


Excellent - no chipping or cracking.

Other customer specified coating materials are available. Please consult your local Bray representative for your specific application.

SEACORR COATING:

5 FDA Epoxy pigmented with 316L Stainless Steel Flake available for corrosive environments as tested per ASTM B-117 salt spray test for 2000 hours.





SEAT MATERIALS

Seat Temperature Ranges

EPDM	20°F (-29°C)	250°F (121°C)
BUNA-N	0°F (-18°C)	212°F (100°C)

EPDM (Peroxide Cured)

EPDM is the abbreviated name for Ethylene Propylene Diene Monomer. In general industry, one may see other abbreviations or trade names used in lieu of EPDM such as EPT, Nordel, ECD, or EPR. Typically these are the same materials as EPDM.

EPDM is a standard seat material offered in Bray resilient-seated butterfly valves. It is the most universal and economical of seat materials offered by Bray; that is, it may be used in a wider range of applications than BUNA-N. Of important significance also is the fact all EPDM seat materials sold by Bray are Food Grade. Bray's EPDM Food Grade seats are perfectly suitable for sanitary applications as well as standard industrial uses. EPDM is also available as a covering for Series 20 discs.

BUNA-N (Black & White)

BUNA-N is the commonly used name for Nitrile synthetic rubber. Nitrile is a copolymer of acrylonitrile and butadiene. BUNA-N is sometimes referred to as NBR, Nitrile, or Hycar. BUNA-N is an excellent general purpose seat material which is particularly suitable for hydrocarbon service. BUNA-N is a standard Bray seat material and is Food Grade; thus suitable for sanitary applications. Note, BUNA-N is also available as a covering for Series 20 disc stems.

FKM

FKM is the ASTM D1418 designation for Fluorinated Hydrocarbon Elastomers (Fluoroelastomers) such as Viton[®] (DuPont). FKM has some outstanding characteristics such as improved acid, oil, and temperature resistance over standard seat materials.

POLYURETHANE

Urethane seats are primarily used for their ability to resist abrasive wear. Urethane can be used on a reasonably broad range of services. Urethane will withstand severe impact, recover its original shape after distortion and resist abrasion better than other elastomers such as EPDM and BUNA-N.

Seat material availability depends on valve size & series. Please consult your local Bray representative for your specific application.

FKM	0°F (-18°C)	400°F (204°C)
Polyurethane	-20°F (-29°C)	176°F (80°C)



SEAT MATERIALS

Seat Temperature Ranges



Virgin PTFE & Conductive PTFE0°F	(-18°C) 39	92°F (200°C)
UHMWPE0°F	(-18°C) ′	185°F (85°C)

PTFE LINED EPDM (Standard or High-temp)

PTFE lined EPDM seat consists of a PTFE liner which forms the faces and the flow way of the seat, and is molded on to an EPDM elastomer backing. Only the inert non-stick PTFE liner surface is exposed to the line media. The EPDM backing acts as a resilient support to the relatively rigid PTFE. These seats are generally used where BUNA-N and EPDM seats are not chemically suitable, especially in corrosive services.

VIRGIN PTFE

All Bray PTFE seats and encapsulated discs are molded from pure, virgin PTFE material to the following specifications: thickness 3 mm, specific gravity 2.16, crystallinity 68%. PTFE's inherent molecular bonding strength gives an excellent chemical, high temperature and tear resistance. Sintered processed PTFE offers lower permeability than melt processed materials such as PFA. These properties combined with Bray's stringent material specifications provide optimum protection against permeation of the line media.

CONDUCTIVE PTFE

Bray Conductive PTFE seats and discs are available for installation in areas of the plant where explosion protection is important. This material was designed to prevent harmful electrostatic discharge. For the ultimate in safety and reliability, Bray has combined electrostatic discharge protection and the excellent chemical resistance properties of PTFE. The conductive PTFE seat and the disc has a minimum thickness of 1/8" (3 mm), providing optimum protection against permeation of the line media.

UHMWPE

UHMWPE seats and discs feature exceptional chemical resistance and are the ideal choice for highly abrasive chemical applications. The natural ability of the UHMWPE's high molecular weight to repel solids prevents in-line particles from damaging the valve's seat surfaces. An economical and high performance choice for abrasive chemical services.

Seat material availability depends on valve size & series. Please consult your local Bray representative for your specific application.

The Series 20/21 valve not only surpasses the high standards required in sanitary valve applications, and inherent flow characteristics and capabilities. Bray's Series 20 valve is a wafer version with flange locating holes, and the Series 21 is the companion lug version for dead-end service and other flange requirements.

- Sanitary & Chemical applications
- One-piece disc/stem
- High C_v, low pressure drop

SERIES 20/21 1"-20" (25mm-500mm)

PRESSURE RATINGS				
BIDIRECTIONAL BUBBLE-TIGHT SHUT-OFF Downstream Flanges/Disc in Closed Position				
Resilient	Metal Disc/Stem	1-20" (25-500mm)	150 psi (10.3 Bar)	
Seated	Resilient Molded Disc/Stem	2-20" (50-500mm)	100 psi (7 Bar)	
PTFE	Metal Disc/Stem	2-20" (50-500mm)	150 psi (10.3 Bar)	
Seated	PTFE Molded Disc/Stem	2-20" (50-500mm)	100 psi (7 Bar)	
DEAD-END SERVICE – Lug Bodies No Downstream Flanges/Disc in Closed Position				
All Valves		2-12" (50-300mm)	75 psi (5.2 Bar)	
		14-20" (350-500mm)	50 psi (3.4 Bar)	
BODY: 25	0 psi (17.2 Bar) CWP			

VELC	CITY	ITS F	or On/Off Services:	

Fluids 30 ft/sec (9 m/s)

Gases 175 ft/sec (54 m/s)

STEM BUSHING: Non-corrosive, heavy duty acetal bushing absorbs actuator side thrust.

STEM SEAL: Double "U" cup seal design is self-adjusting and gives positive sealing in both directions and prevents external substances from entering the stem bore.

- **DISC / STEM:** One-piece design. The disc edge is spherically machined and hand polished to produce a bubble-tight shut off, minimum torque, and longer seat life. The disc/stem design inherently provides complete protection from particle entrapment and bacterial decay,

protection that is required for sanitary performance. For superior erosion and abrasion resistance, the one-piece disc/stem is fully encased in either EPDM or BUNA-N. The thin disc profile provides a much higher C_V (up to 50% greater than most through-stem designs) and greater pressure recovery, thus resulting in lower pressure drops and a more energy-efficient valve.

PRIMARY & SECONDARY SEALS: These seals prevent line media from coming in contact with the stem or body. *Primary* Seal is achieved by an interference fit of the molded seat flat with the disc hub. *Secondary* Seal is created because the stem diameter is greater than the diameter of the seat stem hole.

- SEAT: Bray's tongue and groove seat design lowers torque and provides complete isolation of flowing media from the body. The seat also features a molded O-ring which eliminates the use of flange gaskets.

BODY: Two-piece wafer or lug style allows for ease of assembly and maintenance. Nylon 11 coating for excellent corrosion resistance is standard for 1"-8" valves and available on larger sizes upon request. Polyester coating is standard for 10"-20" bodies.

	STANDARD MATERIALS SELECTION
NAME	MATERIAL
 Body	Cast Iron
	Ductile Iron
	316 Stainless Steel
D' /C/	Aluminum
Disc/Stem	METAL:
	1"-12" One Piece Investment Cast 316 Stainless Steel Hastelloy [®] C-22
	14"-20" Fabricated 316 Stainless Steel disc with 316 Stainless Steel stem Hastelloy® disc with Hastelloy® stem
	RUBBER MOLDED:
e	2"-12" One Piece Investment Cast
	EPDM molded over one piece Stainless Steel disc/stem BUNA-N molded over one piece Stainless Steel disc/stem
	14"-20" Fabricated EPDM molded over Stainless Steel disc with Stainless Steel stem BUNA-N molded over Stainless Steel disc with Stainless Steel stem
	PTFE MOLDED:
	2"-12" One Piece Investment Cast PTFE molded over one piece Stainless Steel disc/stem
	HALAR [®] COATED:
	2"-12" Investment Cast Halar® coated over one piece Stainless Steel disc/stem
	14"-20" Fabricated Halar® coated over Stainless Steel disc with Stainless Steel stem
Seat	BUNA-N – Food Grade
·	EPDM – Food Grade
	FKM* White BUNA-N – Food Grade
	PTFE-Lined EPDM
Please consult *FKM is the ASTM Halar® is a register	ability depends on valve size & series. Other materials are available. your local Bray representative for your specific application. D1418 designation for Fluorinated Hydrocarbon Elastomers (also called Fluoroelastomers). ed trademark of Ausimont U.S.A., Inc. stered trademark of Haynes International, Inc.



Extensive field research and engineering have developed this state-of-the-art design which provides excellent shut off protection (bubble-tight shut off) and high C_v values. The Series 22/23 is crafted in a variety of materials such as PTFE, Stainless Steel, UHMWPE and special alloys to fit a wide range of customer requirements. As with all Bray's products, precision manufacturing and exceptional quality remain the keys to a proven record of long service life.

NECK: An extended neck design in all valve sizes allows for 2" of piping insulation and provides easy access for mounting actuators.

FLANGE LOCATING HOLES:

Locating holes in the wafer version provide quick and precise alignment during valve installation eliminating disc interference with adjacent pipe I.D.

BLOWOUT PROOF

STEM: A shoulder is machined into the upper stem. The stem and the disc are pressed together during assembly to become one part, thus the design is a positive stem-to-disc drive connection.

DISC: The PTFE disc has 1/8" (3 mm) minimum thickness of pure, virgin PTFE encapsulated over Stainless Steel.

SERIES 22/23 2"-24" (50mm-600mm)

PRESSURE RATINGS

BIDIRECTIONAL BUBBLE-TIGHT SHUT-OFF Downstream Flanges/Disc in Closed Position			
All Valves 2-24" (50-600mm) 150 psi (10.3 Bar)			
DEAD-END SERVICE – Lug Bodies No Downstream Flanges/Disc in Closed Position			
2-12" (50-300mm) 75 psi (5.2 Bar)			
All Valves	14-24" (350-600mm)	50 psi (3.4 Bar)	
PODV: 250 pci (17.2 Par) CWP			

BODY: 250 psi (17.2 Bar) CWP

VELOCITY LIMITS For On/Off Services:

Gases 175 ft/sec (54 m/s)

Fluids 30 ft/sec (9 m/s)

TEMPERATURE RATINGS

PTFE: 0°F(-18°C) min. – 392°F(200°C) max

UMMWPE: 0°F(-18°C) min. – 185°F(85°C) max

- **TOP STEM BUSHING:** A top stem bushing, retained by a stainless steel ring, is provided to absorb actuator side thrusts and is acetal as standard or PTFE as an option.
- **UPPER STEM SEAL:** The upper stem seal serves to keep any environmental contaminants from entering the stem bore.
- **BODY:** Bodies are two piece wafer or lug style and are epoxy coated. All bodies meet full ASME Class 150 and DIN 3840 pressure ratings for hydrostatic requirements.
- **BEARINGS:** PTFE impregnated steel bearings provided for precision alignment of the upper and lower stem.
- **PRIMARY SEAL:** The primary seal is achieved by an interference fit between the extra wide disc hubs and contoured seat.
- **SEAT DESIGN:** The seat design reduces seating/unseating torque and, at the same time, reduces wear on the contacting parts. Curvatures machined into the inner seat area minimize contact forces between the disc and seat as the disc approaches, or opens from, the closed position. This unique seat geometry permits lower torques and reduces seat wear.
- **SEAT ENERGIZER:** A resilient seat energizer extends completely around the seat, including the disc hub. This provides uniform force sufficient for bubble-tight shut off.

SEAL CAPSULE: (Secondary Seal) This seal capsule fully isolates the valve body and stem from NAME MATERIAL the line media. The Seal Capsule is made of a virgin Body Ductile Iron PTFE enclosing the internal energizer. The capsule Stainless Steel fits into grooves machined in the upper and lower disc hubs. When compressed between the disc and Carbon Steel seat during assembly, the capsule becomes energized, Disc Stainless Steel exerting both upward and downward pressure on disc and seat surfaces. Hastelloy® Titanium 17-4 PH Stainless Steel **Upper Stem** Lower Stem 17-4 PH Stainless Steel PTFE Seat **Conductive PTFE** UHMWPE Acetal Bushing PTFE BODY SEALS: (Bidirectional): Reinforced **BUNA-N** PTFE gaskets are placed between the body halves. **Upper Stem Seal** These seals eliminate contamination from external FKM* environmental conditions and potential leak path Seal Capsule (2) PTFE/FKM from the line media. Bearing (2) PTFE / Steel Silicone Seat Energizer (2) FKM* Body Bolt (2) Stainless Steel Retainer **Stainless Steel** Body Seal (2) **Reinforced PTFE** ID Tag **Stainless Steel** Material availability depends on valve size & series. Other materials ACCESSORIES are available. Please consult your local Bray • TAPPED PORT can be provided in the body neck representative for your below the stem seal to connect leak detectors specific application. or instrumentation. *FKM is the ASTM D1418 designation • GROUNDING CABLE is offered to protect against for Fluorinated Hydrocarbon Elastomers static charge build-up. The cable mounts to the (also called Fluoroelastomers). valve body. Hastelloy® is a registered trademark of Haynes International, Inc.

STANDARD MATERIALS SELECTION PTFE molded over Stainless Steel **UHMWPE** molded over Stainless Steel



SERIES 30/31 2"-20" (50mm-500mm)

-	_	 	 _			
• 1			 	A T		
				<u> - 1 - 1 - 1 - 1 - 1 - 1 - 1 - 1 - 1 - </u>	- N -	GS

BIDIRECTIONAL BUBBLE-TIGHT SHUT-OFF – Standard Disc* Downstream Flanges/Disc in Closed Position

\$30/31	2-12" (50-300mm)	175 psi (12 Bar)
Standard Disc*	14-20" (350-500mm)	150 psi (10.3 Bar)
DEAD-END SERVICE – Lug Bodies/Standard Disc* No Downstream Flanges/Disc in Closed Position		
S31	2-12" (50-300mm)	75 psi (5.2 Bar)
221	14-20" (350-500mm)	50 psi (3.4 Bar)
BODY: 250 psi (17.2 Bar) CWP		

*For low pressure application, Bray offers a standard reduced disc diameter to decrease seating torques and extend seat life, thus increasing the valve's performance and reducing actuator costs.

VELOCITY LIMITS For On/Off Services:

Fluids 30 ft/sec (9 m/s) Gases 175 ft/sec (54 m/s)

High strength through-stem design allows easy disassembly and reduced disc to stem failure.

PRIMARY & SECONDARY SEALS: These seals prevent line media from coming in contact with the stem or body. *Primary* Seal is achieved by an interference fit of the molded seat flat with the disc hub. *Secondary* Seal is created because the stem diameter is greater than the diameter of the seat stem hole.

STEM: Precision double "D" disc to stem connection drives the disc without the need for screws or pins. The close tolerance, double "D" connection that drives the valve disc is an exclusive feature of the Bray valve. Disassembly of the Bray stem is just a matter of pulling the stem out of the disc.

SEAT: Bray's tongue and groove seat design lowers torque and provides complete isolation of flowing media from the body. The seat also features a molded O-ring which eliminates the use of flange gaskets. **STEM RETAINING ASSEMBLY:** The stem is retained in the body by means of a unique Stainless Steel Spirolox[®] retaining ring, a thrust washer and two C-rings, manufactured from brass as standard, stainless steel upon request. The retaining ring may be easily removed with a standard hand tool. The stem retaining assembly

prevents unintentional removal of the stem during field service.

- **STEM BUSHING:** Non-corrosive, heavy duty acetal bushing absorbs actuator side thrust.

STEM SEAL: Double "U" cup seal design is self-adjusting and gives positive sealing in both directions.

NECK: Extended neck length allows for 2" of piping insulation and is easily accessible for mounting actuators.

- **DISC:** Casting is spherically machined and hand polished to provide a bubble-tight shut off, minimum torque, and longer seat life.

BODY: One-piece wafer or lug style. Polyester coating for excellent corrosion resistance. Nylon 11 coating is available as an option.

Spirolox[®] designation is a registered trademark of Kaydon Ring and Seal, Inc.



SERIES 31H 2"-20" (50mm-500mm) Series 31H Lug valves are drilled and tapped to meet ASME Class 125/150 and PN16 flanges. Series 31H Valves will not be automated.

PRESSURE RATINGS		
BIDIRECTIONAL BUB & DEAD-EN		
2-20" (50-500mm)	250 psi (17.2 Bar)	
BODY: 250 psi (17.2 Bar) CWP		
VELOCITY LIMITS F	or On/Off Services:	
Fluids 30 ft/sec (9 m/s)	Gases 175 ft/sec (54 m/s)	

STANDARD MATERIALS SELECTION 31H

Body	Cast Iron Ductile Iron
Disc	Aluminum Bronze Nylon 11 Coated Ductile Iron 316 Stainless Steel
Stem	416 Stainless Steel
Seat	Bonded EPDM Bonded BUNA-N

Material availability depends on valve size & series. Other materials are available. Please consult your local Bray representative for your specific application.

	STANDARD MATERIALS SELE	CTION \$30/31
NAME	MATERIAL	
Body	Cast Iron Ductile Iron Carbon Steel Aluminum	0
Disc	Aluminum Bronze Coated Ductile Iron Nylon 11 Coated Ductile Iron Halar® Coated Ductile Iron 304 Stainless Steel 316 Stainless Steel Duplex Stainless Steel Super Duplex Stainless Steel Hastelloy®	
Stem	416 Stainless Steel 304 Stainless Steel 316 Stainless Steel Monel K500	
Seat	BUNA-N – Food Grade EPDM – Food Grade FKM* White BUNA-N – Food Grade Bonded EPDM Bonded BUNA-N	
materials are representativ *FKM is the AS	registered Haynes Inc. stered	



SERIES 31U 2"-20" (50mm-500mm)

PRESSURE RATINGS		
BIDIRECTIONAL BUBBLE-TIGHT SHUT-OFF & DEAD-END SERVICE		
2-20" (50-500mm)	285 psi (20 Bar)	
BODY: 285 psi (20 Bar) CWP		
VELOCITY LIMITS For On/Off Services:		
Fluids 30 ft/sec (9 m/s) Gases 175 ft/sec (54 m/s)		

Bray Controls offers our high quality, high pressure resilient-seated butterfly valves to meet the requirements of today's industrial/marine markets. This valve is specifically designed for onshore and offshore fire protection where the applicable certification is D.O.T. 54 (UK Department of Trade). The series 31U is designed to withstand high line velocities and pressure drops through the valve.

NECK: Extended neck length allows for piping - insulation and is easily accessible for mounting operators.

BODY: One-piece lugged style flange configuration, with a choice of Polyester Coated Ductile Iron/Carbon Steel or uncoated Nickel Aluminium Bronze. All bodies can be drilled to be compatible with ASME 125/150, PN10/16 or other international flange standards.

STEM: High Strength upper and lower stem incorporate a close tolerance double 'D' disk drive connection. This eliminates stem retention components being exposed to the line media and allows for easy disassembly for maintenance purposes, unlike disc screws and taper pins.

DISC: Casting is spherically machined and hand polished to provide bubble-tight shut-off with minimum torque and an extended seat life.

MODULAR DESIGN: All Bray manual gear operators, electric and pneumatic actuators mount directly to the S31U, with no brackets required.


STEM BUSHING: Non-corrosive heavy duty acetal bushing absorbs actuator side thrust.

STEM SEAL: Patented stem retaining ring and C-rings prevent unintentional removal of the stem during field service.

SEAT DESIGN: Bray's bonded tongue and groove resilient seat design offers lower torque than many valves on the market today and provides complete isolation of flowing media from all valve components (excluding the disc) by a totally encasing design. The seat features a molded tangential O-ring eliminating any need for flange gaskets.

PRIMARY & SECONDARY

SEALS: These seals prevent line media from coming in contact with the stem or body. *Primary* Seal is achieved by an interference fit of the molded seat flat with the disc hub. *Secondary* Seal is created because the stem diameter is greater than the diameter of the seat stem hole.





Bray's Series 3A/3AH valve is a Double Flanged design which can be used for dead-end service. A major design advantage of Bray valve product lines is international compatibility. The same valve is compatible with most world flange standards – ASME Class 125/150, BS 10 Tables D and E, BS 4504 NP 10/16, DIN ND 10/16, AS 2129 and JIS10. In addition, the valves are designed to comply with ISO 5752 - Table 1 (EN 558 Table 14) face-to-face and ISO 5211 actuator mounting flanges. Therefore, one valve design can be used in many different world markets.

STEM RETAINING ASSEMBLY: The stem is retained in the body by means of a unique Stainless Steel Spirolox[®] retaining ring, a thrust washer and two C-rings, manufactured from brass as standard, stainless steel upon request. The retaining ring may be easily removed with a standard hand tool. The stem retaining assembly prevents unintentional removal of the stem during field service.

STEM BUSHING: Non-corrosive, heavy duty acetal bushing absorbs actuator side thrusts.

STEM SEAL: Double "U" cup – seal design is self-adjusting, gives positive sealing in both directions, and prevents external substances from entering the stem bore.

EXTENDED NECK: Extended neck length — allows for 2" of piping insulation and is easily accessible for mounting actuators.

PRIMARY & SECONDARY SEALS: These seals prevent line media from coming in contact with the stem or body. *Primary* Seal is achieved by an interference fit of the molded seat flat with the disc hub. *Secondary* Seal is created because the stem diameter is greater than the diameter of the seat stem hole.

Spirolox[®] designation is a registered trademark of Kaydon Ring and Seal, Inc.

SERIES 3A 2"-20" (50mm-500mm)

PRESSURE RATINGS		
BIDIRECTIONAL BUBBLE-TIGHT SHUT-OFF & DEAD-END SERVICE		
2-12" (50-300mm)	Standard Disc	175 psi (12 Bar)
	Reduced Disc	50 psi (3.4 Bar)
14-20" (350-500mm)	Standard Disc	150 psi (10.3 Bar)
	Reduced Disc	50 psi (3.4 Bar)
BODY: 250 psi (17.2 Bar) CWP		

VELOCITY LIMITS For On/Off Services:		
Fluids 30 ft/sec (9 m/s)	Gases 175 ft/sec (54 m/s)	

STEM: Precision double "D" disc to stem connection drives the disc without the need of screws or pins.

SEAT: Bray's bonded seat design lowers torque and provides complete isolation of flowing media from the body. The seat also features a molded O-ring which eliminates the use of flange gaskets.

DISC: Spherically machined and hand polished to provide a bubble-tight shut off, minimum torque, and longer seat life.



HIGH PRESSURE RESILIENT SEATED SERIES 3AH

Series 3AH double flanged valves are drilled and tapped to meet ASME Class 125/150 and PN16 flanges. Series 3AH Valves will not be automated.

PRESSURE RATINGS

BIDIRECTIONAL BUBBLE-TIGHT SHUT-OFF & DEAD-END SERVICE		
2-20" (50-500mm)	250 psi (17.2 Bar)	
BODY: 250 psi (17.2 Bar) CWP		

VELOCITY LIMITS For On/Off Services: Fluids 30 ft/sec (9 m/s) Gases 175 ft/sec (54 m/s)

STANDARD MATERIALS SELECTION 3AH

Body	Ductile Iron
Disc	Aluminum Bronze
	Nylon 11 Coated Ductile Iron
	316 Stainless Steel
Stem	416 Stainless Steel
Seat	Bonded EPDM
	Bonded BUNA-N

Material availability depends on valve size & series. Other materials are available. Please consult your local Bray representative for your specific application.

STANDARD MATERIALS SELECTION – Series 3A		
NAME	MATERIAL	
Body	Cast Iron Ductile Iron Carbon Steel	
Disc	Aluminum Bronze See Coated Ductile Iron See Nylon 11 Coated Ductile Iron See Halar® Coated Ductile Iron See 304 Stainless Steel See J16 Stainless Steel See Duplex Stainless Steel Super Duplex Stainless Steel Hastelloy® See	
Stem	416 Stainless Steel 304 Stainless Steel 316 Stainless Steel Monel K500	
Seat	Bonded EPDM Bonded BUNA-N Bonded FKM*	

Material availability depends on valve size & series. Other materials are available. Please consult your local Bray representative for your specific application.

*FKM is the ASTM D1418 designation for Fluorinated Hydrocarbon Elastomers (also called Fluoroelastomers). Hastelloy[®] is a registered trademark of Haynes International, Inc.

Halar[®] is a registered trademark of Ausimont U.S.A., Inc.



This valve series has many of the design features and benefits of the smaller Bray valves, such as high Cv ratings, minimum parts exposed to the line media, greater reliability and a proven record of long service life.

BODY: One piece full flanged style. All bodies are drilled to be compatible with ASME 125/150, PN 10 or other international flange standards. Wafer style bodies are also available.

DISC: High strength discs are first cast, the sealing edges are spherically machined then either hand polished or the entire disc is Nylon 11 coated. The symmetrical disc profile increases C_V values, reduces turbulence and increases pressure recovery.

SEAT: The replaceable tongue and groove seat to body retention method is the most advanced design in the industry. Molded O-ring eliminates the requirement of flange gaskets. The seat isolates the valve body and stem from line media and has been specifically designed to seal with slip-on or weld-neck flanges.

SERIES 32/33 & 35/36

PRESSURE RATINGS			
BIDIRECTIONAL BUBBLE-TIGHT SHUT-OFF Downstream Flanges/Disc in Closed Position			
Series 32 (Wafer)	22-36" (550-900mm)	75 psi (5.2 Bar)	
Series 33 (Wafer)	22-36" (550-900mm)	150 psi (10.3 Bar)	
Series 35 (Full Flanged)	22-120" (550-3000mm)	75 psi (5.2 Bar)	
Series 36 (Full Flanged)	22-120" (550-3000mm)	to 150 psi (10.3 Bar)	
DEAD-END SERVICE No Downstream Flanges/Disc in Closed Position			
Series 35 (Full Flanged)	22-120" (550-3000mm)	30 psi (2.1 Bar)	
Series 36 (Full Flanged)	22-120" (550-3000mm)	50 psi (3.4 Bar)	
BODY : 250 psi (17.2 Bar) CWP			

VELOCITY LIMITS For On/Off Services:		
Fluids 30 ft/sec (9 m/s)	Gases 175 ft/sec (54 m/s)	

BLOW-OUT PROOF STEM: A retaining ring, installed between the machined stem groove and gland retainer step, provides full retention of the stem in the unlikely event of internal stem failure.

ADJUSTABLE PACKING SYSTEM:

Design allows for field adjustment of stem packing without removing manual operators or power actuators. The advanced, self-adjusting V-Type stem packing prevents external substances from entering the upper stem bore.

PRIMARY & SECONDARY SEALS:

These seals preventline media from coming in contact with the stem or body. *Primary* Seal is achieved by an interference fit of the molded seat flat with the disc hub. *Secondary* Seal is created because the stem diameter is greater than the diameter of the seat stem hole.

STEM BEARINGS:

To absorb actuator side thrust and minimize bearing friction torque, upper and lower heavy wall sleeve bearings are utilized.

VERTICAL THRUST BEARING: A bronze vertical thrust bearing eliminates disc displacement due to the weight of the stem and disc.

DISC - STEM CONNECTIONS

Spline: male splines in the stem and female in the disc. Standard Sizes 22"- 48" (550mm-1200mm) Selected Sizes 54"- 120" (1400mm-3000mm)



Double Keyed: keyways machined into disc matching keys in the stem Selected Sizes 54"-120" (1400mm-3000mm)



STAN	DARD MATERIALS SELECTION
NAME	MATERIAL
Body	Cast Iron Ductile Iron Carbon Steel 316 Stainless Steel
Disc	Nylon 11 Coated Ductile Iron 316 Stainless Steel 304 Stainless Steel Aluminum Bronze Monel® Hastelloy® Duplex Stainless Steel Super Austenitic Stainless Steel
Stem	416 Stainless Steel 304 Stainless Steel 316 Stainless Steel 17-4 PH Stainless Steel Monel® Duplex Stainless Steel Super Austenitic Stainless Steel
Seat Valves 54" (1400 mm) and larger are provided with bonded seats	EPDM BUNA-N FKM*
Packing	BUNA-N
Bearings	Lubricant Impregnated Bronze PTFE Encapsulated Stainless Steel
Thrust Bearing	Bronze
Material availability depend	s on valve size & series Other materials are available Please

Material availability depends on valve size & series. Other materials are available. Please consult your local Bray representative for your specific application. *FKM is the ASTM D1418 designation for Fluorinated Hydrocarbon Elastomers (also called Fluoroelastomers). Hastelloy® is a registered trademark of Haynes International, Inc. Halar® is a registered trademark of Ausimont U.S.A., Inc. Monel® is a registered trademark of The International Nickel Company, Inc.

BRAY TONGUE & GROOVE SEATS

Competitor Strip Seats expose the body, stem and disc stem hole to the line media, thus causing premature failure due to corrosion. Material costs are significantly increased for highly corrosive applications.

Bray's Seat isolates the line media from contacting the body and stem, thus increasing service life and therefore lowering costs over the life of the valve.

Bray's Seat

Competitor's Seat

19



Bray Controls is proud to offer a line of superior quality, high pressure manual butterfly valves that meet many of today's requirements in the process industry. *Note: Series 36H valves will not be automated.* Series 36H large diameter, double flanged valves are rated for 232 psi (16 Bar) bidirectional dead end service. Series 36H double flanged valves are drilled and tapped to meet ASME Class 125/150 and PN10 flanges.

DISC: Disc edge sealing surface is spherically machined and hand polished to provide a bubble-tight shutoff with minimum torque and extended seat cycle life.

SEAT: Tongue and groove seat design, bonded to the body, is designed to seal with slip-on or weld-neck flanges. Seat totally encases the valve interior to isolate the line media from the body. Molded seat O-ring provides seal between valve and pipe flanges. Flange gaskets should not be used with this valve.

PRIMARY & SECONDARY SEALS: These seals prevent line media from coming in contact with the stem or body. *Primary* Seal is achieved by an interference fit of the molded seat flat with the disc hub. *Secondary* Seal is created because the stem diameter is greater than the diameter of the seat stem hole.

STEM: Stem completely isolated from the flowing media.

Note: Disc-stem connection on the Series 36H is a taper-pin connection.

All Bray valves are pressure tested to 110% of rated pressure to assure bubble tight shutoff.

SERIES 36H 22"-60" (550mm-1500mm)

PRESSURE RATINGS		
BIDIRECTIONAL BUBBLE-TIGHT SHUT-OFF Downstream Flanges/Disc in Closed Position		
22-60" (550-1500mm)	232 psi (16 Bar)	
DEAD-END SERVICE No Downstream Flanges/Disc in Closed Position		
22-60" (550-1500mm)	150 psi (10.3 Bar)	
BODY: 250 psi (17.2 Bar) CWP		

VELOCITY LIMITS For On/Off Services:		
Fluids 30 ft/sec (9 m/s)		Gases 175 ft/sec (54 m/s)
STANDARD MATERIALS SELECTION		
NAME	MATERIAL	
Body	Ductile Iron	
Disc	Nylon 11 Coated, Ductile Iron Aluminum Bronze 316 Stainless Steel	
Stem	17-4 PH Stainless Steel	
Seat	Bonded EPDM Bonded BUNA-N	
Packing	BUNA-N	
Bearings	Lubricant Impregn	ated Bronze
Thrust Bearing	Bronze	

Material availability depends on valve size & series. Other materials are available. Please consult your local Bray representative for your specific application.



32"-60" (800mm-1500mm) SERIES 35F

PRESSURE RATINGS		
BIDIRECTIONAL BUBBLE-TIGHT SHUT-OFF Downstream Flanges/Disc in Closed Position		
32-60" (800-1500mm)	75 psi (5.2 Bar)	
DEAD-END SERVICE No Downstream Flanges/Disc in Closed Position		
32-60" (800-1500mm)	30 psi (2.1 Bar)	
BODY: 250 psi (17.2 Bar) CWP		

VELOCITY LIMITS For On/Off Services: Fluids 30 ft/sec (9 m/s) Gases 175 ft/sec (54 m/s)

STANDARD MATERIALS SELECTION

NAME	MATERIAL
Body	Cast Iron
	Ductile Iron
Disc	Hastelloy®
	Duplex Stainless Steel
	Super Austenitic Stainless Steel
Stem	304 Stainless Steel
	316 Stainless Steel
Seat	Bonded EPDM
	Bonded BUNA-N
Packing	BUNA-N
Bearings	Bronze
Thrust Bearing	Bronze

Material availability depends on valve size & series. Other materials are available. Please consult your local Bray representative for your specific application.

Hastelloy[®] is a registered trademark of Haynes International, Inc.





Bray Series 35F large diameter butterfly valves are designed specifically for high chloride services. Bray has carefully selected valve materials and features that optimize performance without sacrificing system efficiency. Series 35F valves offer rugged reliability in a light weight design.

BODIES: One piece double flanged style. All bodies are drilled to be compatible with ASME 125, PN 16 and other international flange standards.

BLOW-OUT PROOF STEM: Retention system secures the stem in the unlikely event of internal failure.

PRIMARY & SECONDARY SEALS: These seals prevent line media from coming in contact with the stem or body. *Primary* Seal is achieved by an interference fit of the molded seat flat with the disc hub. *Secondary* Seal is created because the stem diameter is greater than the diameter of the seat stem hole.

ADJUSTABLE PACKING SYSTEM: Design allows for field adjustment of stem packing without removing manual operators or power actuators. The advanced, self-adjusting V-Type stem packing prevents external substances from entering the upper stem bore.

INTERNAL DISC/STEM CONNECTIONS: Protect stem components by eliminating external disc screws or taper pins.

THIN PROFILE DISC: Provides a higher C_v and greater pressure recovery than typical large diameter valves resulting in lower pressure drops.

All Bray valves are pressure tested to 110% of rated pressure to assure bubble tight shutoff.

ACTUATORS & ACCESSORIES



SERIES 70 ELECTRIC

Torque	300 to 18,000 lb-ins (34-2030 Nm)
Voltage	VAC: 24, 120, 220 VDC: 12, 24
Standard Enclosure	NEMA 4, 4X
Explosion Proof:	NEMA 4, 4X, 7 and 9

The Series 70 is a low profile, compact and powerful actuator with customer-friendly features.

- Manual declutchable handwheel
- Local high visibility position indicator
- Digital interface available
- Optional microprocessor based modulating control



SERIES 92/93 PNEUMATIC

Bray pneumatic actuators are rack and pinion, opposed-piston actuators available in two versions: double acting and spring return.

- Maximum pressure rating of 140 psi (9.7 bar) and a temperature range of -20°F (-29°C) to +200°F (+95°C)
- Two independently adjustable travel stop screws and a cam on the output shaft to permit
 precise bidirectional adjustment of movement in both the open and closed positions for
 quarter turn valves (+5° to -5° limit adjustment)
- Integral porting
- Standard units have anodized aluminum bodies with polyester coated end caps.
- Special coatings and materials available for corrosive environments
- NAMUR accessory compatible



SS ACTUATOR





TRAVEL STOP

SPRING RETURN

ACTUATORS & ACCESSORIES



SERIES 50 - Valve Status Monitors

- 10 amps at 125 or 250 volts AC
- Internal travel switches that are prewired to a terminal block



SERIES 52 - Valve Status Monitors

- ProxSensor provides 2 proximity sensors in one fully sealed, compact enclosure.
- AC, DC, Intrinsically Safe and BUS Network versions are offered.



SERIES 63 - 3 & 4 way solenoids

- Waterproof (NEMA 4,4X) and explosion proof (NEMA 7,9) housings are standard
- NPT and IP65 DIN connections are offered with both single and dual coils



SERIES 6A Electro-Pneumatic Positioners

- Precise, microprocessor driven flow control and advanced communication
- For use with either double or single acting actuators



Serial Bus Communication

- Bray offers several products featuring serial bus communication.
- Multiple protocols available. Consult your local Bray representative.



SERIES 1 - Handle & Notch Plate



SERIES 4 - Gear Operator



SERIES 5 - Declutchable Gear Operator

Manual Operators

BRAY CONTROLS

USA Houston, TX. +281.894.5454

ARGENTINA Buenos Aires + 54.11.4362.0666

BENELUX Heerhugowaard +31.72.572.1410

BRAZIL Paulinia SP-Brazil +55.19.3844.6161

CANADA Montréal +514.344.2729

CHILE Santiago +56.2739.2966

CHINA Hangzhou, Zhejiang +86.571.828.52200

GERMANY Krefeld +49.2151.53360

INDIA Gujarat +91.265.2633868

MEXICO Zapopan, Jalisco, +52.33.3836.4460

PACIFIC Melbourne, Australia +613.8541.2555

PERU Lima +511.251.0251

POLAND Oświęcim +48.33.842.1968

UNITED KINGDOM Inchinnan +44.141.812.5199

VIETNAM Ho Chi Minh City +84.8.3742.3428

FLOW-TEK

USA

Houston, TX +832.912.2300 CHINA Hangzhou, Zhejiang +86.571.828.52200

RITEPRO

CANADA Montréal +514.324.8900

CHINA Hangzhou, Zhejiang +86.571.828.52200

All statements, technical information, and recommendations in this bulletin are for general use only. Consult Bray representatives or factory for the specific requirements and material selection for your intended application. The right to change or modify product design or product without prior notice is reserved. Patents issued and applied for worldwide.

Bray[®] is a registered trademark of BRAY INTERNATIONAL, Inc. © 2011 Bray International. All rights reserved.



WORLD HEADQUARTERS - BRAY INTERNATIONAL , INC. - USA

Global Manufacturing, Service Around the Corner

To serve you locally, each region maintains a factory certified sales and service network for all Bray International products.





A Division of BRAY INTERNATIONAL, Inc. 13333 Westland Fast Blvd. Houston, Texas 77041 281,894,5454 - FAX 281,894,9499 - www.bray.com